

NOX HIGHBAY







QUICK FIT MICROWAVE SENSOR



ENHANCED DURABILITY



RAPID HEAT DISSIPATION









Product information

The legend of the NOX range has expanded into our new Highbays with enhanced durability & rapid heat dissipation. The power selectable feature ($50-150W \mid 100-230W \mid 150-300W$) & optional quick fit microwave sensor ensures a quick and easy install every time.





OUR FULL RANGE







ML-NOX-HB50-150-A

ML-NOX-HB100-230-A

ML-NOX-HB150-300-A

TECHNICAL INFORMATION

	ML-NOX-HB50-150-A	ML-NOX-HB100-230-A	ML-NOX-HB150-300A
Total Power:	50 TO 150W*	100 TO 230W*	150 TO 300W*
Lumen Output:	up to 21000lm	up to 33145lm	up to 43564lm
Colour Temp:	W 5000K		
IP Rating:	IP65		
Impact Rating:	IK08		
Efficacy:	133 - 167lm/W	144 - 166lm/w	145 - 154lm/W
CRI:	>80		
Beam Angle:	90°		
Temp Range:	-40° to +45°		
Dimmable:	Yes 1-10V		
Power Supply:	100-277V AC Towin Driver		
Average Life:	50,000 hrs**		
Max Current Draw:	0.7A@240V	1.0A@240V	1.3A@240V
Power Factor	>0.9		
Dimensions: W × H × D:	Ø328x201mm (H)	Ø371x206mm (H)	Ø413x228mm (H)
Weight:	3.3kg	4.6kg	5.4kg
Warranty:	7 years		
Construction:	ADC12 Aluminium heat sink with Akzo Nobel powder coating & PC lens		
Kit Includes:	1 × LED Floodlight 1 × 1m flex + AU plug 1 × User Manual	1 × LED Floodlight 1 × 1m flex + AU plug 1 × User Manual	1 × LED Floodlight 1 × 1m flex + AU plug 1 × User Manual
Accessories sold separately:	Microwave sensor: ML-SENSOR and remote: ML-REMOTE (for microwave sensor***) Suitable for all models Bracket Mount: ML-HB-BR, Refractor: ML-NOX-HB-REF, Drop lens: ML-NOX-HB-REF-D-A, Cone lens: ML-NOX-HB-REF-D-Y		

^{*}Total power consumed including driver

^{**} Average life is calculated on expected average lifespan

^{***} Microwave sensor available as additional accessory



The legend of the NOX range has expanded into our new Highbays with enhanced durability & rapid heat dissipation. The power selectable feature 50-150W & optional quick fit microwave sensor ensures a quick and easy install every time.

APPLICATIONS

Commercial or Industrial applications:

- General area lighting (up to 6m high)
- Warehouses/storage facilites
- Recreational facilities













- Aluminium die-cast AkzoNobel performance coated body
- Fully gasketed lens and driver box to protect against the elements
- Power selectable max 150W (50W/80W/100W/150W)
- Average life of 50,000 hours
- 5000K colour output
- 1-10v dimming capability
- 90° beam angle
- IP65 and IK08 rated
- Drop and cone lens available with refractor and adjustable yoke bracket accessories available



COMPLIANCE

SAA,IP65, IK08, C-TICK

TECHNICAL INFORMATION

	ML-NOX-HB50-150-A
Total Power:	Max 150W (50W/80W/100W/150W)
Lumen Output:	up to 21000lm
Colour Temp:	5000K
IP Rating:	IP65
Efficacy:	133 - 167lm/W
CRI:	>80
Beam Angle:	90°
Temp Range:	-40° to +45°
Dimmable:	Yes 1-10V
Power Supply:	120-277V AC Towin dimmable driver
Average Life:	50,000 hrs**
Inrush Current:	1.8A (or up to 7 times running current)
Current Draw:	0.7A @240V
Power Factor :	>0.9
IK Rating	IK08
LM Rating:	LM80
Dimensions WxHxD:	Ø328x201mm
Weight:	3.32kg
Warranty:	7 Years
Construction:	ADC12 Aluminum heat sink with Akzonobel power coating & PC lens

^{*}Total power consumed including driver

^{**} Average life is calculated on expected average lifespan

ML-NOX-HB50-150-A

150

135

120

105

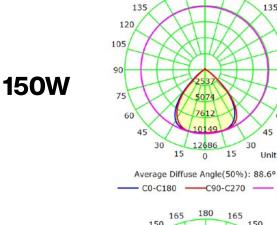
90

60

Unit: cd

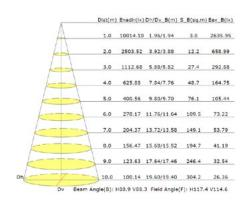
- G10

- G12

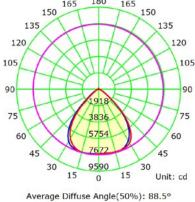


165

150




100W

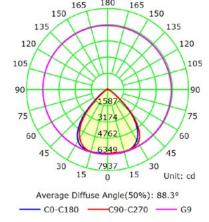


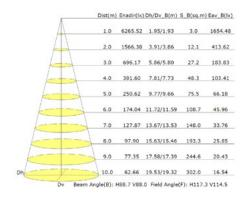
C90-C270

- C0-C180 -

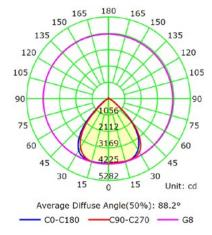



80W

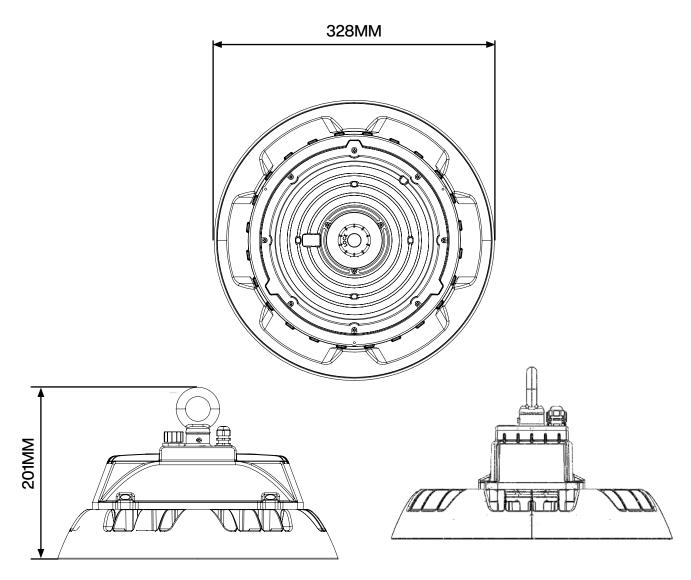




50W







POWER OUTPUT CHART

ML-NOXHB50-150-A			
POWER SETTING (W)	LUMEN OUTPUT (Im)	EFFICACY (Im/W)	CURRENT (A)
50	8300	166	0.21A
80	12530	156	0.33A
100	15180	152	0.42A
150	20085	134	0.63A



The legend of the NOX range has expanded into our new Highbays with enhanced durability & rapid heat dissipation. The power selectable feature 100-230W & optional quick fit microwave sensor ensures a quick and easy install every time.

APPLICATIONS

Commercial or Industrial applications:

- General area lighting (up to 6-13m high)
- Warehouses/storage facilites
- Recreational facilities















FEATURES

- Aluminium die-cast AkzoNobel performance coated body
- Fully gasketed lens and driver to protect against the elements
- Power selectable max 230W (100W/150W/200W/230W)
- Average life of 50,000 hours
- 5000K colour output
- 1-10v dimming capability
- 90° beam angle
- IP65 and IK08 rated
- Drop and cone lens available with refractor and adjustable yoke bracket accessories available

COMPLIANCE

SAA,IP65, IK08, C-TICK

TECHNICAL INFORMATION

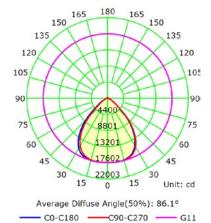
Total Power:	MAX 230W (100W/150W/200W/230W)
Lumen Output:	up to 33145lm
Colour Temp:	5000K
IP Rating:	IP65
Efficacy:	144 - 166lm/w
CRI:	>80
Beam Angle:	90°
Temp Range:	-40° to +45°
Dimmable:	Yes 1-10V
Power Supply:	120 - 277V AC Towin dimmable driver
Average Life:	50,000 hrs**
Inrush Current:	3.5A (or up to 7 times running current)
Current Draw:	1.0A@240V
Power Factor:	>0.9
IK Rating	IK08
LM Rating	LM80
Dimensions:	407x347x85mm
Weight:	4.58kg
Warranty:	7 Years
Construction:	ADC12 Aluminum heat sink with Akzonobel power coating & PC lens


^{*}Total power consumed including driver

^{**} Average life is calculated on expected average lifespan

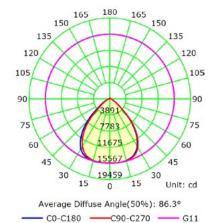
ML-NOX-HB100-230-A

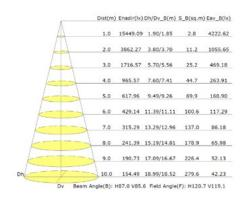




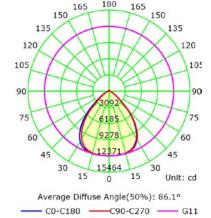


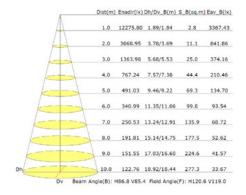
200W



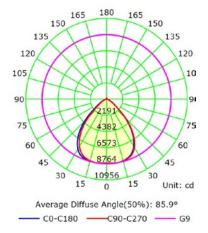



150W

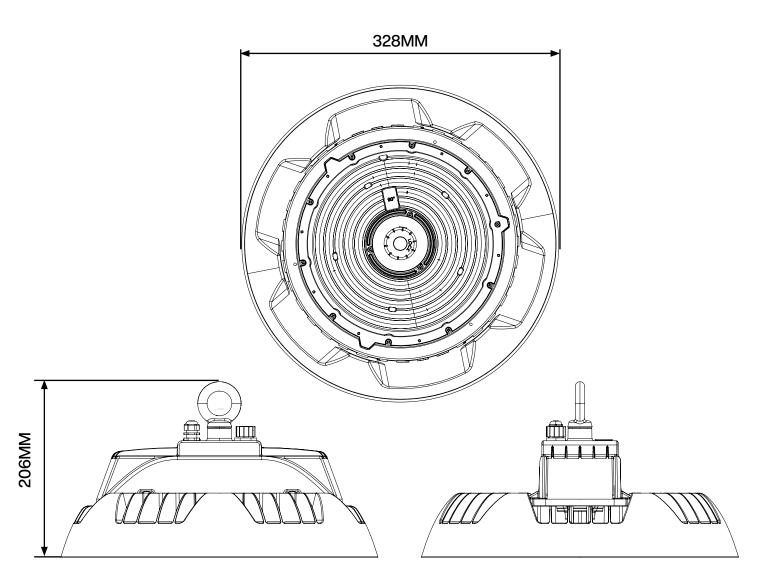




100W







POWER OUTPUT CHART

ML-NOXHB100-230-A			
POWER SETTING	LUMEN OUTPUT (Im)	EFFICACY (Im/W)	CURRENT (A)
100	16409lm	166lm/W	0.416A
150	23251lm	155lm/W	0.613A
200	29380lm	147lm/W	0.833A
230	33145lm	144lm/W	0.958A



The legend of the NOX range has expanded into our new Highbays with enhanced durability & rapid heat dissipation. The power selectable feature 150-300W & optional quick fit microwave sensor ensures a quick and easy install every time.

APPLICATIONS

Commercial or Industrial applications:

- General area lighting (up to 6-13m high)
- Warehouses/storage facilites
- Recreational facilities













FEATURES

- Aluminium die-cast AkzoNobel performance coated body
- Fully gasketed lens and driver box to protect against the elements
- Power selectable Max 300W (150W/200W/240W/300W)
- Average life of 50,000 hours
- 5000K colour output
- 1-10v dimming capability
- 90x120° beam angle
- IP65 and IK08 rated
- Drop and cone lens available with refractor and adjustable yoke bracket accessories available

COMPLIANCE

SAA,IP65, IK08, C-TICK

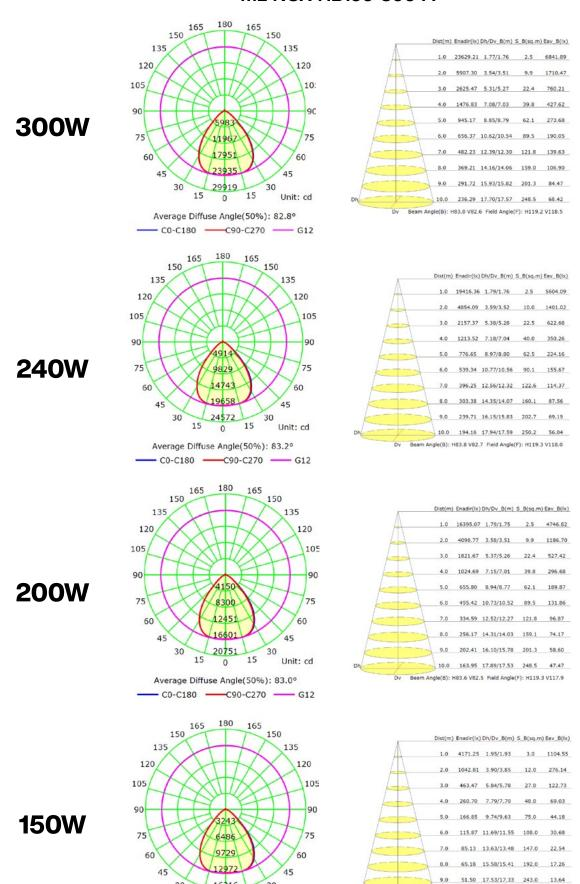
TECHNICAL INFORMATION

	ML-NOX-HB150-300-A
Total Power:	MAX 300W (POWER SELECTABLE 150W/200W/240W/300W)*
Lumen Output:	up to 43564lm
Colour Temp:	5000K
IP Rating:	IP65
Efficacy:	145 - 154lm/W
CRI:	>80
Frequency	50/60Hz
Beam Angle:	90°
Temp Range:	-40° to +45°
Dimmable:	Yes 1-10V
Power Supply:	120-277V AC Towin dimmable driver
Average Life:	50,000 hrs**
Inrush Current:	7.4A (or up to 7 times running current)
Current Draw:	1.3A
Power Factor:	>0.9
IK Rating	IK08
LM Rating	L70-LM80
Dimensions:	594x357x95mm
Weight:	7.4kg
Warranty:	7 Years
Construction:	ADC12 Aluminum heat sink with Akzonobel power coating & PC lens

^{*}Total power consumed including driver

^{**} Average life is calculated on expected average lifespan

ML-NOX-HB150-300-A



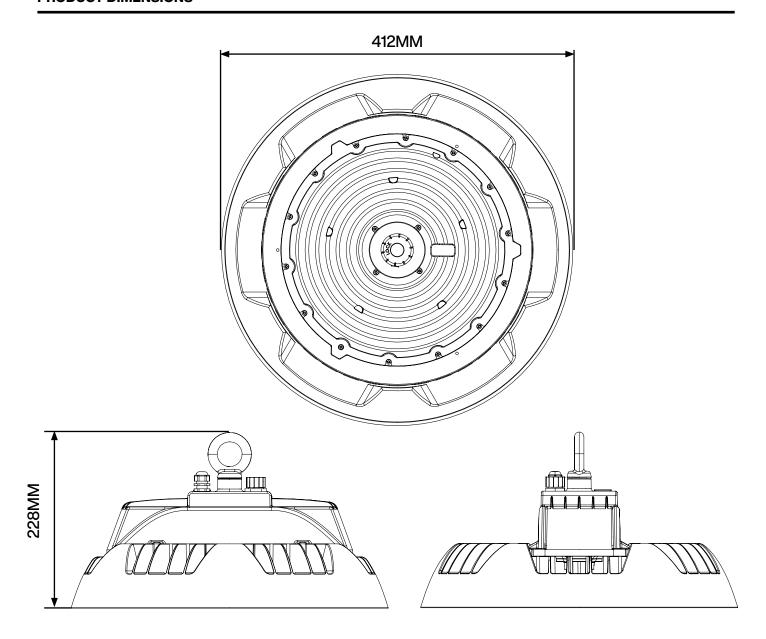
10.0 41.71 19.48/19.26 300.0 11.05 Beam Angle(B): H88.5 V87.8 Field Angle(F): H117.1 V114.5

15

Average Diffuse Angle(50%): 82.9°

— C0-C180 ——C90-C270 —— G12

Unit: cd

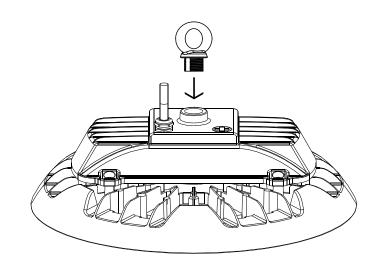


POWER OUTPUT CHART

ML-NOXHB150-300-A			
POWER SETTING	LUMEN OUTPUT (Im)	EFFICACY Im/W	CURRENT (A)
150	23206lm	154lm/W	0.69A
200	30985lm	151lm/W	0.89A
240	36685m	148lm/W	1.06A
300	41547lm	145lm/W	1.22A

Disconnect mains before proceeding

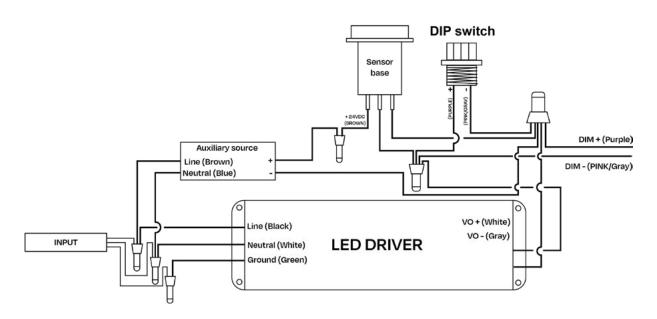
- Remove existing light and disconnect any unsuitable wiring if required. Install the new High bay with suitable mounting method.
- **2.** Ensure you install a 'fail safe' in case the primary supports fail on the high bay
- 3. Plug the new high bay into the power outlet
- 4. Test the high bay for safety and performance



DIMMING CONNECTIONS

Please note: Do not connect anything other than a 1-10V dimmer or control system or the warranty will be void.

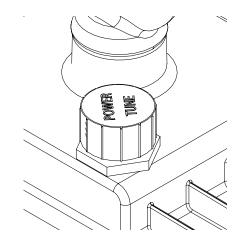
- Locate the pink/gray (-) and purple (+) dimming fly wire on the highbay driver.
- 2. Connect to your 1-10V dimming system.
- Ensure you use suitable sealant/ glands to keep the IP rating when connecting your 1-10V dimmer




POWER SELECTION

To select the power wattage

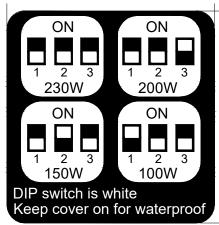
- Unscrew the knob cap before using the selectable power function.
- 2. Select the wattage by toggling the DIP switch 1, 2, 3 to select the corresponding power.
- 3. Screw the cap on after selection.



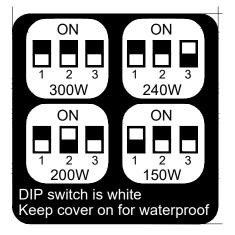
ML-NOX-HB50-150-A



ML-NOX-HB100-230-A



ML-NOX-HB150-300-A



PLEASE NOTE

- Read instructions carefully before attempting to install the fitting. Retain this guide for future reference
- Disconnect power before installing or servicing
- This fitting is for outdoor use and should not be used in areas with limited ventilation or high ambient temperatures
- Do not extend low voltage cables from the output of power supply
- · All components must not be mechanically stressed
- Be careful not to damage or destroy conductive paths on the circuit board
- Follow all relevant electrical and safety standards (including AS3000)
- Correct electrical polarity must be observed as the wrong polarity may destroy the product and is not covered under warranty
- Damage by corrosion will not be honoured as a material defect claim. It is the user's responsibility to provide suitable protection against corrosive agents such as moisture, condensation and other harmful elements



REFRACTOR ML-NOX-HB-REF (SUITS NOX-HB50-150, NOX-HB100-230)



DROP LENS ML-NOX-HB-REF-D-A (SUITS NOX-HB50-150, NOX-HB100-230)



CONE LENS ML-NOX-HB-REF-D-Y (SUITS NOX-HB50-150, NOX-HB100-230)

NOTE: REFRACTOR NOT INCLUDED WITH DROP LENS OR CONE LENS



BRACKET MOUNT ML-HB-BR (SUITS NOX-HB50-150, NOX-HB100-230, NOX-HB150-300)



MICROWAVE SENSOR ML-SENSOR (SUITS NOX-HB50-150, NOX-HB100-230, NOX-HB150-300)



MICROWAVE SENSOR ML-REMOTE (SUITS ML-SENSOR)

NOTE: REMOTE NOT INCLUDED WITH SENSOR, MUST BE ORDERED SEPARATELY



Refractor guide

ML-NOX-HB-REF

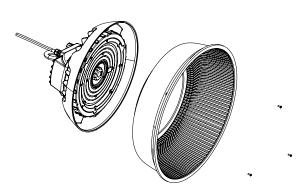
Compatible with:

- NOXHB-50-150
- NOXHB-100-230

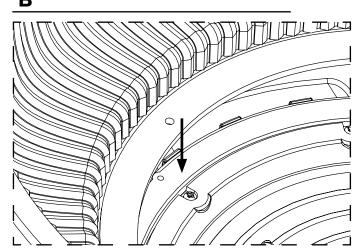


REFRACTOR INSTALLATION - ML-NOX-HB-REF

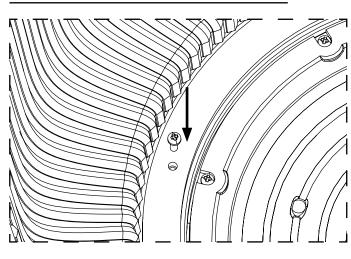
Α



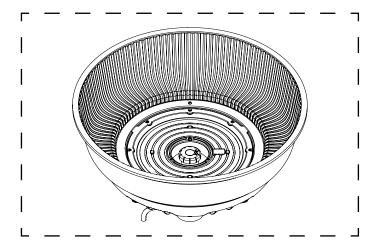
В



C



В





Refractor lens guide

ML-NOX-HB-REF-D-Y

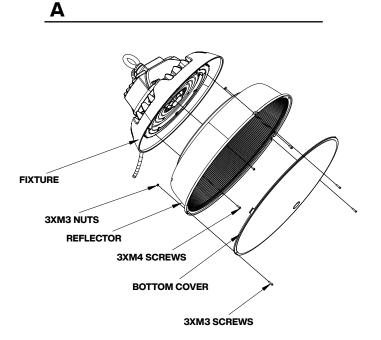
Compatible with:

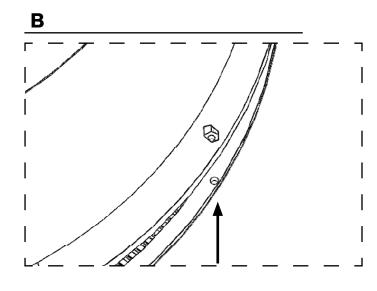
- NOXHB-50-150
- NOXHB-100-230

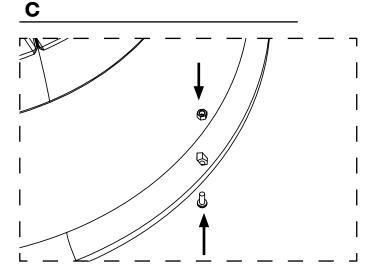


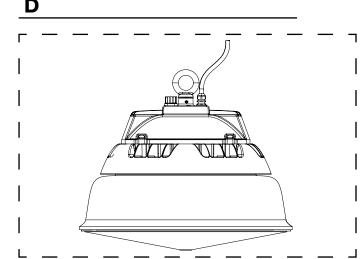
NOTE: REFRACTOR NOT INCLUDED WITH CONE LENS, MUST BE ORDERED SEPARATELY

CONE LENS INSTALLATION - ML-NOX-HB-REF-D-Y











Refractor lens guide

ML-NOX-HB-REF-D-A

Compatible with:

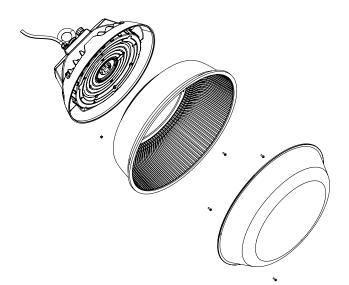
- NOXHB-50-150
- NOXHB-100-230

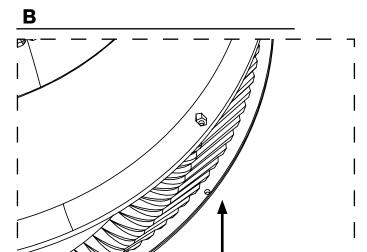


NOTE: REFRACTOR NOT INCLUDED WITH DROP LENS, MUST BE ORDERED SEPARATELY

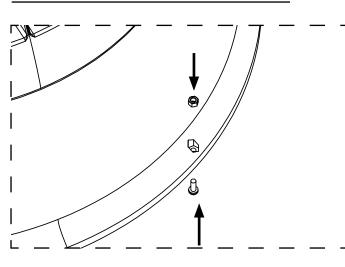
DROP LENS INSTALLATION - ML-NOX-HB-REF-D-A

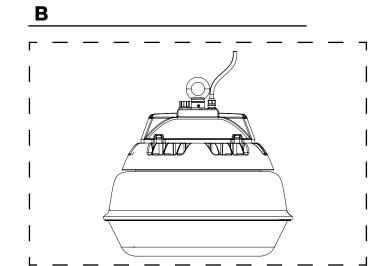






В







Bracket mount guide

ML-HB-BR

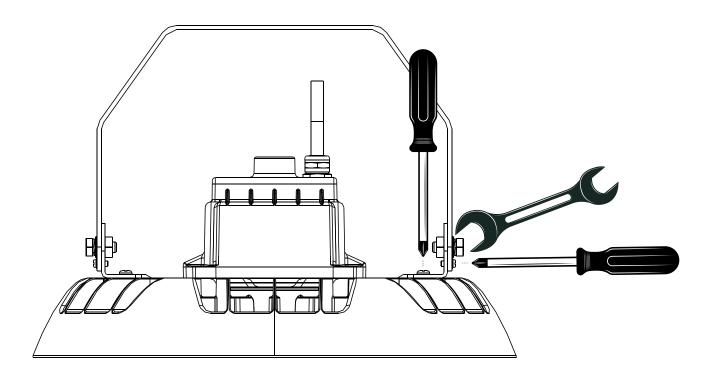
Compatible with:

- NOXHB-50-150
- NOXHB-100-230
- NOXHB-150-300



BRACKET MOUNT INSTALLATION - ML-HB-BR

Α





Sensor & remote guide

ML-SENSOR & ML-REMOTE

Compatible with:

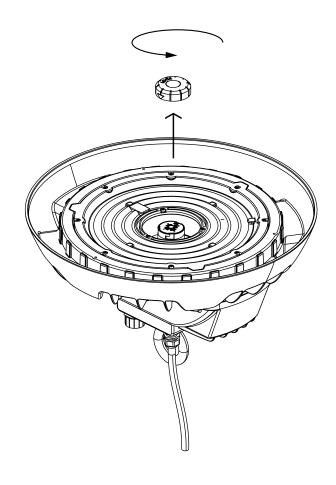
- NOXHB-50-150
- NOXHB-100-230
- NOXHB-150-300

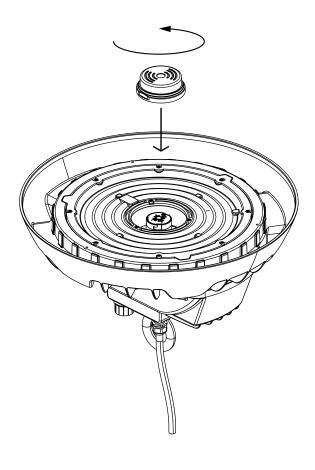




SENSOR INSTALLATION - ML-NOX-HB-REF-D-Y

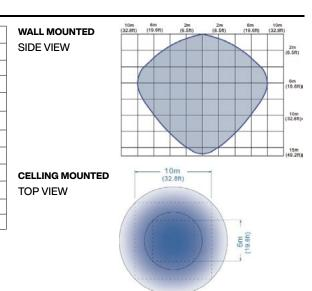
- 1. Unscrew the lock cap from middle of High Bay
- 2. Replace Lock cap with microwave sensor locking it into place by turning it clockwise.

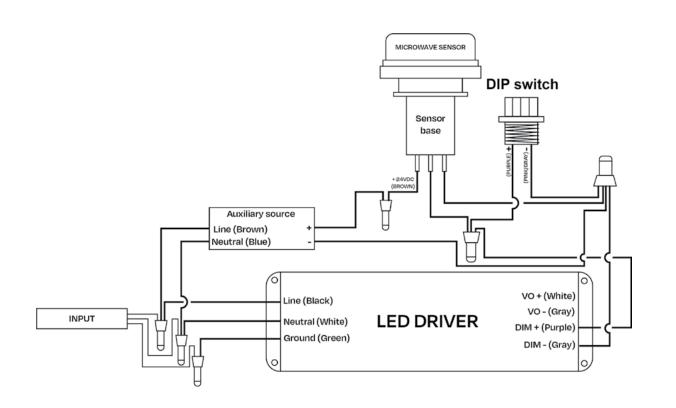




TECHNICAL INFORMATION

IP Rating	IP65
Input Voltage	12VDC
Detection Area	Max 10m Installation heights. Max 16m Coverage area
Temp Range	-35° to +60°
Sensor Type	Microwave motion detector
Microwave frequency	5 . 8G+75MHz , ISM wave band
Detection Angle	150° (wall installation), 360° (celling installation)
Detection Area	Max 10m Installation heights. Max 16m Coverage area
Hold Time	5s / 2min / 5min / 10min
Dimensions	Ø 58x(H)25mm
Weight	0.04kg
Warranty	5 Years





PLEASE NOTE

MUST BE INSTALLED BY A LICENSED ELECTRICIAN

- Read instructions carefully before attempting to install the fitting. Retain this guide for future reference
- All components must not be mechanically stressed
- Follow all relevant electrical and safety standards (including AS3000)
- Damage by corrosion will not be honoured as a material defect claim. It is the user's responsibility to provide suitable protection against corrosive agents such as moisture, condensation and other harmful elements

50% ((A))

(A)

CC

5min

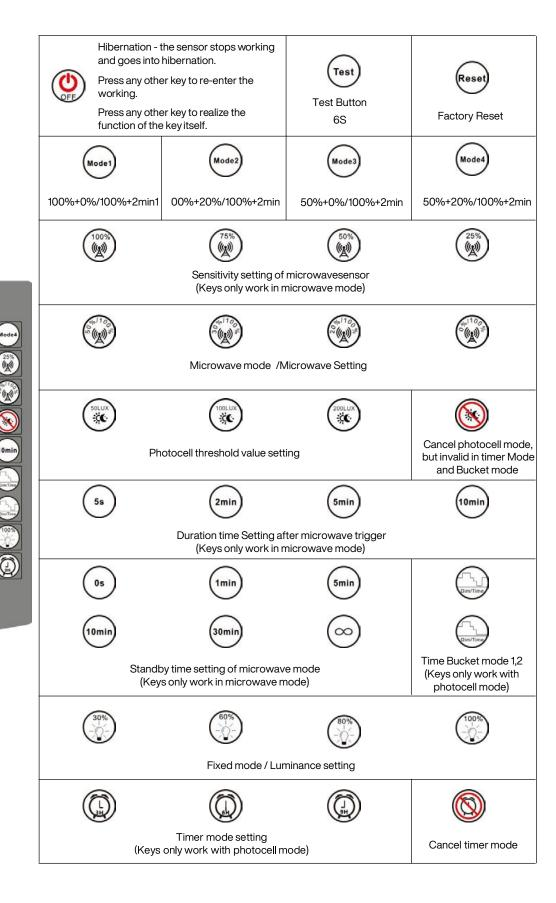
5min

 ∞

ML-HB-MSC-1

CC

2min











Sensor sensitivity:

- 1. Key- The Max detection distance of microwave sensor is 15M.
- 2. Key- The Max detection distance of microwave sensor is 11M.
- 3. Key- The Max detection distance of microwave sensor is 7M.
- 4. Key- The Max detection distance of microwave sensor is 3.5M.

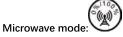
Duration time:

1.5S 5S key-lasting time

2. 2min 2min key-lasting time

3.5min 5min key-lasting time

4. 10min 10min key-lasting time









1.No Motion was detected continuously, the light will turn off after the duration time(5S/2min/5min/10min), and the light will remain 100% luminance if motion is detected.

2.No motion detected continuously, the light luminance will drop to 20% after the

duration time (5S/2min/5min/10min), and the light will remain 100% luminance if motion is detected.

3.No motion detected continuously, the light luminance will drop to 30% after the

duration time (5S/2min/5min/10min), and the light will remain 100% luminance if motion is detected.

4.No motion detected continuously, the light luminance will drop to 50% after the

duration time (5S/2min/5min/10min), and the light will remain 100% luminance if motion is detected.









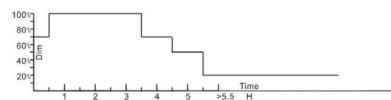


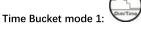
1.The light stays at 30% luminance

2. The light stays at 60% luminance

3. The light stays at 80% luminance

4. The light stays at 100% luminance





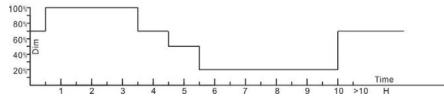
The luminance of the light changes with the time bucket. The internal timer starts timing or reset with the ambient

luminance under working conditions.

is 20% until the environment is bright.

The luminance is 70% in 0.5H, 0.5H-3.5H is 100%, 3.5H-4.5H is 70%, 4.5H-5.5H is 50%. Then turn off the light when the luminance





Time Bucket mode 2:

The luminance of the light changes with the time bucket. The internal timer starts timing or reset with the ambient

luminance under working conditions.

The luminance is 70% in 0.5H, 0.5H-3.5H is 100%, 3.5H-4.5H is 70%, 4.5H-5.5H is 50%, 5.5H-10H is 20%. Then turn off the light when the luminance is 70% until the environment is bright.







Timing mode:

- 1. The internal timer starts timing or reset with the ambient luminance under working conditions, Turn off the lights after 3H
- 2. The internal timer starts timing or reset with the ambient luminance under working conditions, Turn off the lights after 6H
- 3. The internal timer starts timing or reset with the ambient luminance under working conditions, Turn off the lights after 9H



Cancel timing mode:

Timing mode 3H / 6H / 9H Failure.



Test button:

TEST-Press the button, the red indicator light is on, keep 10% brightness for 1S then entering the induction state, after sense the movement of the object, the light brightness turn to 100%. After testing for 6S, the test mode is automatically exited, and the red indicator light is off.







Photocell mode:

- 1. Set the photocell threshold value ambient luminance is about 50Lux.
- 2. Set the photocell threshold value ambient luminance is about 100Lux.
- 3. Set the photocell threshold value ambient luminance is about 200Lux.

When ambient luminance is below the threshold, the product enters working state, and run according to the setting mode. When ambient luminance is over the threshold, infrared ray in the environment reaches the inherent threshold of the product, the product enter non-working state, the light is off.



Turn off Photocell mode:

1.Photocell mode 50Lux /100Lux /200Lux is failure, The change of ambient luminance has no effect on the working state of the controller.

Stand-by time:

3. 5min

1. 0S OS key-Set standby time as 0S

4. 10min 10min key- Set standby time as 10Min

5min key-Set standby time as 5Min

5. 30min 30min key-Set standby time as 30Min

Standby mode only be activated in microwave mode with 20%-100% 30%-100% 50%-100%

For example, when the microwave mode is 20% - 100%, no motion state is detected continuously, and the holding time is up to (5S / 2min / 5min)The brightness of the light will be reduced to 20%, and no motion state is detected continuously. When the standby time is up (0s / 1min / 5min / 10min / 30min), the light will be turned off. If motion state is detected, the light will maintain 100% brightness.



6. Cancel the standby mode

For example microwave mode 20%-100% No motion detected continuously, the light luminance will drop to 20% after the duration time (5S/2min/5min), and the light will remain 100% luminance if motion is detected.



factory reset:

- 1. The operation of remote has memory function resume to default setting
- 1. Factory default mode is 2min 0%-100% 100% 50LUX Cancel timing mode Cancel the standby mode
- 2. Time Bucket mode/fixed mode/microwave mode can only be activated in one mode at the same time.
- 3.Time Bucket mode, Timer mode can only work in photocell mode and in outdoor environments with alternating light and dark.



FREE ONSITE WARRANTY FOR 3 YEARS INCLUDES PARTS & LABOUR

In conjunction with your standard product warranty

