
# Catalogue No: CEP7-ED1BB

### OVERLOAD ELECTRONIC 0.2-1.0A FOR CA7-9/23

Motor Control and Drives > Motor Starting and Protection > Motor Protection > Sprecher + Schuh Overloads > Electronic Overloads > CEP7-ED1 Standard Electronic Overload Relays





CEP7-E Standard Electronic Overload Relay, 0.2-1.0A, (3-Phase), 0.06...0.25kW, for use with CA7-9...23, Trip Class 10, Manual Reset

- Wide current adjustment range (5:1) significantly reduces inventory requirements
- Extremely low heat generation results in cooler panels and switchboards
- Self-powered with no separate power supply connection required, for convenience
- Advanced phase failure detection (typically 3 seconds) for improved motor protection
- Low-voltage compatible contacts (17V, 5mA) ideal with PLC systems
- Includes trip and alarm contacts 1x N/C and 1x N/O for easy integration into your control circuit
- Unique latching mechanism and strengthened power connections provide greater mechanical connection with Sprecher + Schuh CA7 contactors for a more robust design

Representative Photo Only	
(actual product may vary based on configuration sele	ections)

#### SPECIFICATIONS

SPECIFICATIONS	
Component Type Motor Control and Drives	Electronic Overload
Adjustment	5:1
Current Range (A)	0.21.0
Approx kW	0.060.25
kW Rating, AC-3, 415V, Min	0.06 kW @415V min
kW Rating, AC-3, 415V, Max	0.25 kW @415V max
Motor FLC, Min	0.2 A, min
Motor FLC, Max	1 A, max
Details, Contactor	CA7-923
Trip Class	10
Reset	Manual Only
Contact Configuration	1 NO + 1 NC
Test Function	Yes
Visible Trip Indicator	Yes
Rated Operation Voltage	690 V AC

#### REFERENCES

IECEx Certificate	-
Supplier Declaration of Conformity:	-
Installation Guide:	-
User Manual:	-
Manufacturer Datasheet:	-
Manufacturer Catalogue & Product Selection:	-

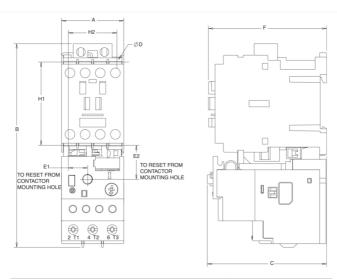


# Catalogue No: CEP7-ED1BB

### OVERLOAD ELECTRONIC 0.2-1.0A FOR CA7-9/23

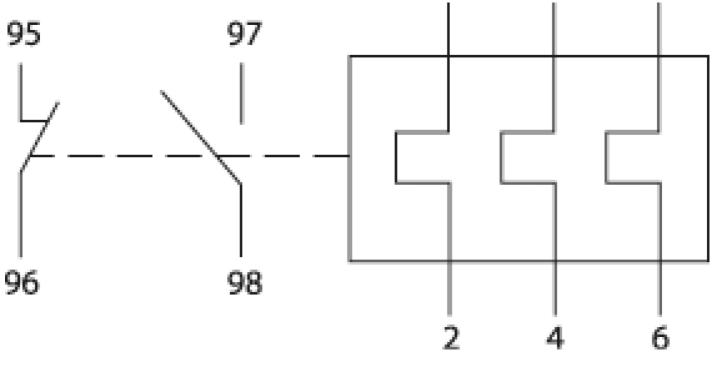
Motor Control and Drives > Motor Starting and Protection > Motor Protection > Sprecher + Schuh Overloads > Electronic Overloads > CEP7-ED1 Standard Electronic Overload Relays





Overload	Mounted to Contactor		A Width	B Height	C Depth	D	E1	E2	F	H1	H2
CEP7-ED1EDFD CEP7-ED1B CEP7-EEB CEP7S-EEB	CA7-923	mm	45	146.6	85.2	4.5	13.9	24.5	86.5	60	35
CEP7-ED1D CEP7-EED CEP7S-EED	CA7-3037	mm	45	146.6	101.2	4.5	13.9	24.5	104	60	35
CEP7-ED1D CEP7-EED CEP7S-EED	CA7-43	mm	54	146.6	101.2	4.5	18.9	24.5	107	60	45
CEP7-EEE CEP7S-EEE	CA7-6097	mm	72	192.3	120.4	5.4	23.8	29	125.5	100	55

**Dimension Diagram** 



Connection / Wiring Diagram

