Catalogue No: **NL432PV**

ENCLOSED DC ISOLATING SWITCH IP66NW 4P 1500VDC DC-PV2

Plugs, Sockets and Switches > GPOs and Switches > Enclosed DC Isolating Switch > N-LINE DC Switch > N-LINE DC Switch





Representative Photo Only (actual product may vary based on configuration selections)

ENCLOSED DC ISOLATING SWITCH IP66NW 4 POLE 1500 V DC DC-PV2

- 32 A, 1500 V Enclosed DC switch
- Fully compliant with AS60947.3:2018 suitable to be used throughout Australia and New Zealand
- Robust IP66NW polycarbonate enclosure ensured protection against damaging moisture ingress and UV exposure
- Superior temperature performance, conforming to AS5033:2018
- Long lasting service life and reliable switching
- Arcing time <3 ms utmost safety and protection ensuring seamless isolation
- 4 x M25 top and bottom threaded entries with injected TPE seal
- 2 x M25 rear knockouts for cable entries
- Pre-fitted pressure compensation valve as standard
- Provision for external mounting
- Padlockable in OFF position
- Accessory kit included (Wall mount brackets, bridging links, M25 to M12 reducer and mounting screws)

SPECIFICATIONS	
Number of Poles	4
Ith, Thermal Current at 40°C	32 A
Ith, Thermal Current at 60°C	29 A
Ui, Rated Insulation Voltage, DC	1500 V DC
Uimp, Impulse Withstand Voltage	8 kV
Im, Rated Make/Break Capacity, 2-Pole, DC-PV2, 500V	128 A 2P@500V Series
Im, Rated Make/Break Capacity, 2-Pole, DC-PV2, 600V	128 A 2P@600V Series
Im, Rated Make/Break Capacity, 2-Pole, DC-PV2, 800V	52 A 2P@800V Series
Im, Rated Make/Break Capacity, 2-Pole, DC-PV2, 1000V	52 A 2P@1000V Series
Im, Rated Make/Break Capacity, 2-Pole, DC-PV2, 1200V	52 A 2P@1200V Series
Im, Rated Make/Break Capacity, 2-Pole, DC-PV2, 1500V	20 A 2P@1500V Series
Im, Rated Make/Break Capacity, 2-Pole, DC-PV2, 500V	220 A @500V 2 Parallel Poles in Series
Im, Rated Make/Break Capacity, 2-Pole, DC-PV2, 600V	220 A @600V 2 Parallel Poles in Series
Im, Rated Make/Break Capacity, 2-Pole, DC-PV2, 800V	220 A @800V 2 Parallel Poles in Series
Im, Rated Make/Break Capacity, 2-Pole, DC-PV2, 1000V	52 A @1000V 2 Parallel Poles in Serie
Im, Rated Make/Break Capacity, 2-Pole, DC-PV2, 1200V	52 A @1200V 2 Parallel Poles in Series
Im, Rated Make/Break Capacity, 2-Pole, DC-PV2, 1500V	24 A @1500V 2 Parallel Poles in Series
Im, Rated Make/Break Capacity, 4-Pole, DC-PV2, 500V	128 A 4P@500V Series
Im, Rated Make/Break Capacity, 4-Pole, DC-PV2, 600V	128 A 4P@600V Series
Im, Rated Make/Break Capacity, 4-Pole, DC-PV2, 800V	52 A 4P@800V Series
Im, Rated Make/Break Capacity, 4-Pole, DC-PV2, 1000V	52 A 4P@1000V Series
Im, Rated Make/Break Capacity, 4-Pole, DC-PV2, 1200V	52 A 4P@1200V Series
Im, Rated Make/Break Capacity, 4-Pole, DC-PV2, 1500V	20 A 4P@1500V Series
le, Rated Operational Current, 2-Pole, DC- PV2, 500V	32 A 2P@500V Series
le, Rated Operational Current, 2-Pole, DC- PV2, 600V	32 A 2P@600V Series
le, Rated Operational Current, 2-Pole, DC- PV2, 800V	13 A 2P@800V Series



Catalogue No: **NL432PV**

ENCLOSED DC ISOLATING SWITCH IP66NW 4P 1500VDC DC-PV2





le, Rated Operational Current, 2-Pole, DC- PV2, 1000V	13 A 2P@1000V Series		
le, Rated Operational Current, 2-Pole, DC- PV2, 1200V	13 A 2P@1200V Series		
le, Rated Operational Current, 2-Pole, DC- PV2, 1500V	5 A 2P@1500V Series		
le, Rated Operational Current, 2-Pole, DC- PV2, 500V	55 A @500V 2 Parallel Poles in Series		
le, Rated Operational Current, 2-Pole, DC- PV2, 600V	55 A @600V 2 Parallel Poles in Series		
le, Rated Operational Current, 2-Pole, DC- PV2, 800V	13 A @800V 2 Parallel Poles in Series		
le, Rated Operational Current, 2-Pole, DC- PV2, 1000V	13 A @1000V 2 Parallel Poles in Series		
le, Rated Operational Current, 2-Pole, DC- PV2, 1200V	13 A @1200V 2 Parallel Poles in Series		
le, Rated Operational Current, 2-Pole, DC- PV2, 1500V	6 A @1500V 2 Parallel Poles in Series		
le, Rated Operational Current, 4-Pole, DC- PV2, 500V	32 A 4P@500V Series		
le, Rated Operational Current, 4-Pole, DC- PV2, 600V	32 A 4P@600V Series		
le, Rated Operational Current, 4-Pole, DC- PV2, 800V	13 A 4P@800V Series		
le, Rated Operational Current, 4-Pole, DC- PV2, 1000V	13 A 2P@1000V Series		
le, Rated Operational Current, 4-Pole, DC- PV2, 1200V	13 A 4P@1200V Series		
le, Rated Operational Current, 4-Pole, DC- PV2, 1500V	5 A 4P@1500V Series		
Wire / Conductor Size, Rigid Cable, Min	4 mm² min		
Wire / Conductor Size, Rigid Cable, Max	16 mm² max		
Wire / Conductor Size, Flex Cable, Min	4 mm² min		
Wire / Conductor Size, Flex Cable, Max	16 mm² max		
IP Rating	IP66NW		
Operating Temperature, Min	-40 °C min		
Operating Temperature, Max	85 °C max		
Included Accessories	1 x M25 to M12 Reducer 2 x Bridging Links 2 x Wall Mounting Bracket 4 x Mounting Bracket Screws 4 x Screw Caps 6 x Base Caps		

REFERENCES			
IECEx Certificate			
Supplier Declaration of Conformity:	NL432PV Declaration of Conformity		
Installation Guide:	NL432PV Installation Guide		
User Manual:	-		
Manufacturer Datasheet:	-		
Manufacturer Catalogue & Product Selection:	-		

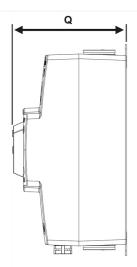


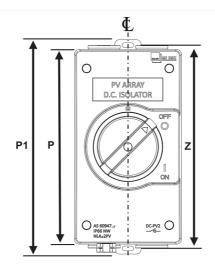
Catalogue No: **NL432PV**

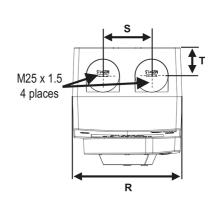
ENCLOSED DC ISOLATING SWITCH IP66NW 4P 1500VDC DC-PV2

Plugs, Sockets and Switches > GPOs and Switches > Enclosed DC Isolating Switch > N-LINE DC Switch > N-LINE DC Switch





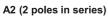




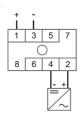
DIMENSIONS (mm)

Р	P1	Q	R	S	T	Z
180	198.5	107	99	44	25.5	188

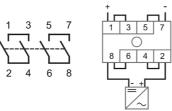
Dimension Diagram



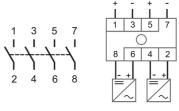




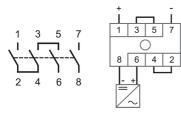
A2 + 2 (2 parallel poles in series)



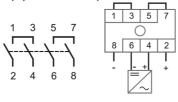
A4 (2 poles in series)



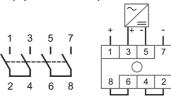
A4B (3+1, 4 poles in series)



A4O (4 poles in series)



A4U (4 poles in series)



Connection / Wiring Diagram

